3M VHB[™] Tape - Specialty Tapes

Technical Data

January 2020

Product Description:

3M[™] VHB[™] Tapes provide the convenience and simplicity of a tape fastener and are ideal for use in many interior and exterior bonding applications. In many situations, they can replace rivets, spot welds, liquid adhesives and other permanent fasteners.

These $3M \ WHB \ M$ Tapes are made with acrylic foam which is viscoelastic in nature. This gives the foam energy absorbing and stress relaxing properties which provides these tapes with their unique characteristics. The acrylic chemistry provides outstanding durability performance.

These tapes utilize a variety of specific foam, adhesive, color and release liner types to provide each product/family with specific features. These features can include adhesion to specific or a broad range of materials, conformability, high tensile strength, high shear and peel adhesion, resistance to plasticizer migration, and UL746C recognition. All $3M^{TM}$ VHB Tapes have excellent durability and excellent solvent and moisture resistance.

The tapes included in this data page have unique performance features that are not typically required in most common applications. Please refer to " $3M \ge VHB \ge Tapes$ " technical data sheet for applications that do not require the special features incorporated in these specialty tapes.

3M™ VHB™ Tape Products	Tape Number	Color	Thickness in (mm)
4950 Family	4914	White	0.010 (0.25)
	4920	White	0.015 (0.4)
This family has general purpose adhesive on both sides of firm type	4929 4930(F)	Black White	0.025 (0.6) 0.025 (0.6)
foam. This family is typically used on metal, glass and high surface	4949	Black	0.045 (1.1)
energy plastic substrates. Available in white and black.	4950	White	0.045 (1.1)
energy plastic substrates. Available in white and black.	4955	White	0.080 (2.0)
	4959(F)	White	0.120 (3.0)
4945 Family			()
This family has multi-purpose adhesive on both sides of firm foam.	Tape Number	Color	Thickness in (mm)
	4945	White	0.045 (1.1)
4910 Family	4946	White	0.045 (1.1)
This family of clear tapes is excellent for applications where clear or	Tana Number	Oslar	This lansa in (man)
colorless is desired. The general purpose adhesive on both sides is	Tape Number 4905	Color	Thickness in (mm)
suitable for high surface energy substrates.		Clear	0.020 (0.5)
suitable for high surface energy substrates.	4910	Clear	0.040 (1.0)
4951 Family			
This family of tapes is based around the low temperature	Tape Number	Color	Thickness in (mm)
applicable acrylic adhesive system, utilized on both firm and	4951	White	0.045 (1.1)
conformable foam types. These products are suitable for high surface	4943F	Gray	0.045 (1.1)
energy substrates. Available in white (firm foam) and gray	4957F	Gray	0.062 (1.6)
(conformable foam).		,	
LSE Family			
· · · · · · · · · · · · · · · · · · ·	Tape Number	Color	Thickness in (mm)
This family utilizes the low surface energy adhesive on a	LSE-060WF	White	0.025 (0.6)
very conformable foam core.	LSE-110WF	White	0.045 (1.1)
	LSE-160WF	White	0.062 (1.6)
GPH Family			
The GPH Family has excellent temperature resistance (short term	Tape Number	Color	Thickness in (mm)
450 °F), ideal for powder coat or liquid paint processes which	GPH-060GF	Gray	0.025 (0.6)
	GPH-110GF	Gray	0.045 (1.1)
undergo a heat bake cycle.	GPH-160GF	Gray	0.062 (1.6)
4622 Family			
This family has general purpose adhesive on the face side (the side	Tape Number	Color	Thickness in (mm)

This family has general purpose adhesive on the face side (the side that typically would be bonded first) and multi-purpose adhesive on the liner side (the side exposed when the release liner is removed) of a conformable foam. Available in white.

Tape Nu	mber	Color	Thickness in (mm)
4618		White	0.025 (0.6)
4622		White	0.045 (1.1)
4624		White	0.062 (1.6)

(P) or (F) after the product number designate that both a paper and film liner product version are available. [e.g. 4930 (paper liner) and 4930F (film liner). See page 2 for specific details.

Typical Physical Properties Note: The following technical information and data should be considered representative or typical only and should not be used for specification purposes.

	3M™ VHB™ Tapes		Adh	esive and F	oam		Release Lin	er	
Eam !!		Tape Thickness Adhesive Foam Density		Density	T	Thickness			
Family	Number	Color	Inches (mm) Tolerance	Туре	Туре	lb/ft ³ (kg/m ³)	Туре	Inches (mm)	Color
	4014	\\//b:+c		Con Durr	Firms	EQ (200)	DK Parar	0.002 (0.02)	M/bito (printed)
	4914	White	0.010 (0.25) ± 15%	Gen Purp	Firm	50 (800)	DK Paper	0.003 (0.08)	White (printed)
	4920	White	0.015 (0.4) ± 15%	Gen Purp	Firm	50 (800)	DK Paper	0.003 (0.08)	White (printed)
	4929	Black	0.025 (0.6) ± 15%	Gen Purp	Firm	50 (800)	Polyester	0.002 (0.05)	Clear
	4930	White	0.025 (0.6) ± 15%	Gen Purp	Firm	50 (800)	DK Paper	0.003 (0.08)	White (printed)
4950	4930F	White	0.025 (0.6) ± 15%	Gen Purp	Firm	50 (800)	PE Film	0.005 (0.13)	Red
7	4949	Black	0.045 (1.1) ± 10%	Gen Purp	Firm	50 (800)	Polyester	0.002 (0.05)	Clear
	4950	White	0.045 (1.1) ± 10%	Gen Purp	Firm	50 (800)	DK Paper	0.003 (0.08)	White (printed)
	4955	White	0.080 (2.0) ± 10%	Gen Purp	Firm	50 (800)	Polyester	0.002 (0.05)	Clear
	4959	White	0.120 (3.0) ± 10%	Gen Purp	Firm	50 (800)	Polyester	0.002 (0.05)	Clear
	4959F	White	0.120 (3.0) ± 10%	Gen Purp	Firm	50 (800)	PE Film	0.005 (0.13)	Red
15	4945	White	0.045 (1.1) ± 10%	Multi-Purp	Firm	50 (800)	DK Paper	0.003 (0.08)	White (printed)
4945	4946	White	0.045 (1.1) ± 10%	Multi-Purp	Firm	50 (800)	PE Film	0.005 (0.13)	Red (printed)
	4005	Olean	0.000 (0.5) + 450(O an Durr	0-11-1	CO (OCO)	DE Eller	0.005 (0.10)	Deal (asinteal)
4910	4905 4910	Clear Clear	0.020 (0.5) ± 15% 0.040 (1.0) ± 10%	Gen Purp Gen Purp	Solid Solid	60 (960) 60 (960)	PE Film PE Film	0.005 (0.13) 0.005 (0.13)	Red (printed) Red (printed)
4	4910	Clear	0.040 (1.0) ± 10%	Gen Pulp	30110	60 (960)	FE FIIII	0.005 (0.13)	nea (printea)
								1	
	4951	White	0.045 (1.1) ± 10%	Low TempAppl	Firm	50 (800)	Polyester	0.002 (0.05)	Clear
4951	4943F	Gray	0.045 (1.1) ± 10%	Low TempAppl	Conform	45 (720)	Polyester	0.002 (0.05)	Clear
7	4957F	Gray	0.062 (1.6) ±10%	Low TempAppl	Conform	45 (720)	Polyester	0.002 (0.05)	Clear
								1	
	LSE-060	White	0.025 (0.6) ± 15%	LSE	Very Conf	45 (710)	PE Film	0.005 (0.13)	Red
LSE	LSE-110	White	0.045 (1.1) ± 10%	LSE	Very Conf	45 (710)	PE Film	0.005 (0.13)	Red
Ľ	LSE-160	White	0.062 (1.6) ± 10%	LSE	Very Conf	45 (710)	PE Film	0.005 (0.13)	Red
			0.005 (0.0) + (55)	LB-F Z	0 (45 (710)		0.005 (0.10)	
Ŧ	GPH-060	Gray	0.025 (0.6) ± 15%	High Temp	Conform	45 (710)	PE Film	0.005 (0.13)	Red
GPH	GPH-110	Gray	0.045 (1.1) ± 10%	High Temp	Conform	45 (710)	PE Film	0.005 (0.13)	Red
	GPH-160	Gray	0.062 (1.6) ± 10%	High Temp	Conform	45 (710)	PE Film	0.005 (0.13)	Red
								Γ	
	4618	White	0.025 (0.6) ±15%	Gen/Multi Purp	Conform	45 (720)	PE Film	0.004 (0.10)	Green
4622	4622	White	0.045 (1.1) ± 10%	Gen/Multi Purp	Conform	45 (720)	PE Film	0.004 (0.10)	Green
- 4	4624	White	0.062 (1.6) ± 10%	Gen/Multi Purp	Conform	45 (720)	PE Film	0.004 (0.10)	Green
								1	

Available Sizes			Maximum RollLength			
Tape Thickness inches (mm)	Standard Length yards (meters)	Minimum Width inches (mm)	Maximum Width inches (mm)	Width 1/4"up to 3/8" (6.4mm up to 9.5mm) yards (meters)	Width >3/8" up to 1/2" (>9.5mm up to 12.7mm) yards (meters)	Width 1/2" and wider (12.7mm and wider) yards (meters)
0.010 (0.25)	72 (65.8)	0.25 (6)	48 (1219)	72 (65.8)	144 (131.7)	360 (329.2)
0.015 (0.4)	72 (65.8)	0.25 (6)	48 (1219)	144 (131.7)	175 (160.0)	360 (329.2)
0.020 (0.5)	72 (65.8)	0.25 (6)	48 (1219)	72 (65.8)	108 (98.8)	175 (160.0)
0.025 (0.6)	72 (65.8)	0.25 (6)	48 (1219)	72 (65.8)	108 (98.8)	175 (160.0)
0.040 (1.0)	36 (32.9)	0.25 (6)	48 (1219)	72 (65.8)	108 (98.8)	144 (131.7)
0.045 (1.1)	36 (32.9)	0.25 (6)	48 (1219)	72 (65.8)	108 (98.8)	144 (131.7)
0.062 (1.6)	36 (32.9)	0.25 (6)	46 (1168)	72 (65.8)	72 (65.8)	108 (98.8)
0.080 (2.3)	36 (32.9)	0.25 (6)	46 (1168)	36 (32.9)	36 (32.9)	72 (65.8)
0120 (3.0) (4959)	36 (32.9)	0.5 (13)	46 (1168)	N/A N/A	N/A N/A	36 (32.9)
0120 (3.0) (4959F)	36 (32.9)	0.25 (6)	46 (1168)	36 (32.9)	36 (32.9)	36 (32.9)

Slitting Tolerance

Standard slitting tolerance $\pm 1/32$ inch (± 0.031 inch, ± 0.79 mm).

Precision slitting with slitting tolerance of $\pm 1/64$ inch (± 0.016 in., ± 0.41 mm) is available on select products with minimum order of full web increments.

Core Size

All products are provided on a 3 inch ID Core (76.2 mm)

Converted Parts

In addition to standard and custom roll sizes available from 3M through the distribution network, $3M \\ M \\ VHB \\ M \\ Tapes are also available in limitless shapes and sizes through the 3M Converter network. For additional information, contact 3M Converter Markets at 1-800-223-7427 or on the web at www.3M.com/converter.$

Shelf Life

All $3M \ge VHB \ge Tapes$ have a shelf life of 24 months from date of manufacture when stored at 40°F to 100°F (4°C to 38°C) and 0-95% relative humidity. The optimum storage conditions are 72°F (22°C) and 50% relative humidity.

Performance of tapes is not projected to change even after shelf life expires; however, 3M does suggest that 3M[™] VHB[™] Tapes are used prior to the shelf life date whenever possible.

The manufacturing date is available on all $3M \ VHB \ Tape$ cores as the lot number. The lot number, typically a 4 digit code, is a Julian date (Y D D D). The first digit refers to the year of manufacture, the last 3 digits refer to the days after January 1. Example: A lot number of 9266 would translate to a date of manufacture of Sept. 22 (266th day of year) in 2009. On most products this is found as the 4 digits after the "9" following the product number. For tapes printed continuously around the core (e.g. $3M \ VHB \ Tape 5952$ family) the lot number typically will be the string of 4 digits preceding the product number.

Special Cases:

Plasticized Vinyl – Plasticizers compounded in soft vinyl can migrate into adhesives and significantly change their performance characteristics. 3M[™] VHB[™] Tapes 4945 family has very good plasticizer resistance and adhesion to many vinyl formulations. Because of the wide variation in vinyl formulations, however, evaluation by the user must be conducted with the specific vinyl used to ensure that performance will be satisfactory over time. Problems related to plasticizer migration can often be predicted by accelerated aging of assembled parts at 150°F (66°C) for one week).

Typical Performance Characteristics

Note: The following technical information and data should be considered representative or typical only and should not be used for specification purposes.

3M™ VHB™ Tapes				Dynamic Adhesion Performance				
Family	Product Number	Color	Thickness Inches	90°PeelAdhesion Ib/in N/cm	NormalTensile Ib/in² kPa	Dynamic Overlap Shear Ib/in² kPa		
	4914	White	0.010	13 (23)	130 (900)	130 (900)		
	4920	White	0.015	15 (26)	160 (1100)	100 (690)		
	4929	Black	0.025	20 (35)	160 (1100)	100 (690)		
4950	4930(F)	White	0.025	20 (35)	160 (1100)	100 (690)		
49	4949	Black	0.045	25 (44)	140 (970)	80 (550)		
	4950	White	0.045	25 (44)	140 (970)	80 (550)		
	4955	White	0.080	20 (35)	95 (660)	70 (480)		
	4959(F)	White	0.062	20 (35)	75 (520)	55 (380)		
	10.15							
4945	4945	White	0.045	25 (44)	140 (970)	80 (550)		
4	4946	White	0.045	25 (44)	140 (970)	80 (550)		
o	4905	Clear	0.020	12 (21)	100 (690)	70 (480)		
4910	4910	Clear	0.040	15 (26)	100 (690)	70 (480)		
12	4951	White	0.045	18 (32)	110 (760)	80 (550)		
4951	4943F	Gray	0.045	20 (35)	85 (590)	70 (480)		
	4957F	Gray	0.062	20 (35)	75 (520)	70 (480)		
	LSE-060	White	0.025	17 (30)	80 (550)	110 (810)		
LSE	LSE-110	White	0.045	25 (44)	70 (470)	85 (590)		
	LSE-160	White	0.062	30 (54)	65 (450)	75 (530)		
	GPH-060	Gray	0.025	14 (25)	90 (630)	120 (840)		
GPH	GPH-000 GPH-110	Gray	0.025	21 (37)	95 (670)	105 (730)		
ß	GPH-110 GPH-160	Gray	0.043	19 (34)	105 (720)	80 (570)		
		Giuy	0.002	10 (07)	100 (120)	00 (070)		
0	4916	White	0.025	17 (30)	85 (590)	80 (550)		
4622	4622	White	0.045	20 (35)	70 (480)	65 (450)		
4	4624	White	0.062	20 (35)	55 (380)	60 (410)		

90° Peel Adhesion - Based on ASTM D3330 - To stainless steel, room temperature, jaw speed 12 in/min (304.8 mm/min). Average force to remove is measured. 72 hour dwell.

Normal Tensile (T-Block Tensile) - ASTM D-897 - To aluminum, room temperature, 1 in² (6.45 cm²), jaw speed 2 in/min (50.8 mm/min) Peak force to separate is measured. 72 hour dwell.

Dynamic Overlap Shear - ASTM D-1002 - To stainless steel, room temperature, 1 in² (6.45 cm²), jaw speed 0.5 in/min (12.7 mm/min) Peak force to separate is measured. 72 hour dwell.

3M[™] VHB[™] Tape - Specialty Tapes

Typical Performance Characteristics

Note: The following technical information and data should be considered representative or typical only and should not be used for specification purposes.

Family Product Number Color Interfess Inches (22*0) (69*0) (29*0) (12*0) (177*0)		3M™ VH	IB™ Tapes			5	Static Shea	ır		Temperature	e Tolerance
4920 White 0.015 1500 500 500 300 (149) 220 (6) 4929 Black 0.025 1500 500 500 500 300 (149) 220 (6) 4930 Hack 0.045 1500 500 500 500 300 (149) 220 (6) 4940 Black 0.045 1500 500 500 750 750 750 400 (204) 300 (149) 220 (6) 4955 White 0.045 1500 500 500 750 750 750 400 (204) 300 (149) 220 (6) 4956 White 0.045 1500 500 500 500 500 300 (149) 220 (6) 4945 White 0.045 1500 500 500 500 300 (149) 220 (6) 4946 White 0.045 1500 500 500 500 300 (149) 220 (6) 4910 Clear 0.045 1250 500<	Family		Color							(Minutes, Hours)	Long Term (Days, Weeks) °F (°C)
4920 White 0.015 1500 500 500 300 (149) 220 (6) 4929 Black 0.025 1500 500 500 500 300 (149) 220 (6) 4949 Black 0.045 1500 500 500 500 300 (149) 220 (6) 4940 Black 0.045 1500 500 500 750 750 750 400 (204) 300 (149) 220 (6) 4945 White 0.045 1500 1000 750 750 750 400 (204) 300 (149) 220 (6) 4945 White 0.045 1500 500 500 500 500 300 (149) 220 (6) 4945 White 0.045 1500 500 500 500 300 (149) 220 (6) 4946 White 0.045 1500 500 500 500 300 (149) 220 (6) 4947 Gray 0.045 1250 500 500									_		
4929 Black 0.025 1500 500 500 300 (149) 200 (5) 4930(F) White 0.045 1500 500 500 300 (149) 200 (6) 4950 White 0.045 1500 500 500 750 750 750 400 (204) 300 (149) 200 (6) 4955 White 0.045 1500 1000 750 750 750 400 (204) 300 (149) 200 (6) 4955 White 0.045 1500 500 500 750 750 750 400 (204) 300 (149) 200 (6) 4955 White 0.045 1500 500 500 500 300 (149) 200 (6) 4946 White 0.045 1500 500 500 500 300 (149) 200 (6) 4910 Clear 0.020 1000 500 500 500 300 (149) 200 (6) 4951 White 0.045 1250		4914	White	0.010	1500	500	500			300 (149)	200 (93)
GP 4930(F) 4949 While Black 0.025 0.045 1500 1500 500 500 500 500 500 500 300 (149) 300 (149) 200 (5) 200 (204) 4955 While 0.045 1500 500 500 750 750 750 400 (204) 300 (149) 200 (5) 200 (149) 4955 While 0.045 1500 1000 750 750 750 400 (204) 300 (149) 200 (5) 200 (149) 4945 While 0.045 1500 500 500 300 (149) 200 (6) 200 (5) 4946 While 0.045 1500 500 500 300 (149) 200 (6) 200 (6) 4947 4946 While 0.045 1250 500 500 300 (149) 200 (6) 200 (6) 4995 Clear 0.045 1250 500 500 300 (149) 200 (6) 300 (149) 200 (6) 200 (6) 4957 Gray 0.045 1000 500 500 300 (149) 200 (6) 200 (6) 200 (6) 200 (6)		4920	White	0.015	1500	500	500			300 (149)	200 (93)
4950 4955 White White 0.045 0.120 1500 1500 500 1000 500 750 750 750 750 750 300 (149) 400 (204) 200 (5 300 (149) 50 60 4945 White 0.045 1500 500 500 500 500 500 750 750 300 (149) 200 (6 300 (149) 60 4946 White 0.045 1500 500 500 500 300 (149) 200 (6 200 (50) 60 4946 White 0.045 1500 500 500 500 300 (149) 200 (6 200 (50) 60 4905 Clear 0.020 1000 500 500 500 300 (149) 200 (6 200 (50) 60 4937 Gray 0.045 1250 500 500 500 300 (149) 200 (6 200 (50) 60 White 0.025 1000 500 500 250 300 (149) 200 (6 200 (6 250) 300 (149) 200 (6 200 (6 250) 300 (149) 200 (6 200 (6 200 (6) 300 (149) 200 (6 200 (6 200 (6) <t< td=""><td></td><td>4929</td><td>Black</td><td>0.025</td><td>1500</td><td>500</td><td>500</td><td></td><td></td><td>300 (149)</td><td>200 (93)</td></t<>		4929	Black	0.025	1500	500	500			300 (149)	200 (93)
4950 4955 4959(F) White White 0.045 0.120 1500 1500 500 1000 500 750 750 750 300 (149) 400 (204) 200 (5 300 (149) 300 (149) 50 4945 4946 White 0.045 1500 1500 500 500 500 500 500 500 300 (149) 300 (149) 200 (5 200 (50) 60 4945 White 0.045 1500 500 500 500 500 300 (149) 200 (6 200 (50) 60 4946 White 0.045 1500 500 500 500 500 300 (149) 200 (6 200 (50) 60 4905 Clear 0.020 1000 500 500 300 (149) 200 (6 200 (50) 67 4937 Gray 0.045 1250 500 500 500 300 (149) 200 (6 200 (50) 67 4937F Gray 0.045 1000 500 500 500 300 (149) 200 (6 200 (6) 67 LSE-160 White 0.025 1000 500 250 300 (149) 200 (6) 69 <td>)50</td> <td>4930(F)</td> <td>White</td> <td>0.025</td> <td>1500</td> <td>500</td> <td>500</td> <td></td> <td></td> <td>300 (149)</td> <td>200 (93)</td>)50	4930(F)	White	0.025	1500	500	500			300 (149)	200 (93)
4955 White 0.080 1500 1000 750 750 750 400 (204) 300 (14) 999(F) White 0.045 1500 1000 750 750 750 400 (204) 300 (14) 999(F) White 0.045 1500 500 500 500 300 (149) 200 (5 999(F) 4945 White 0.045 1500 500 500 500 300 (149) 200 (6 999(F) 4946 White 0.045 1500 500 500 500 300 (149) 200 (6 999(F) 4995 Clear 0.040 1000 500 500 500 300 (149) 200 (6 4995 Clear 0.045 1250 500 500 500 300 (149) 200 (6 4951 White 0.045 1000 500 500 500 300 (149) 200 (6 99 LSE-160 White 0.025 1000 50	49	4949	Black	0.045	1500	500	500			300 (149)	200 (93)
4959(F) White 0.120 1500 1000 750 750 400 (204) 300 (14) 96 4945 White 0.045 1500 500 500 500 300 (149) 200 (5) 4946 White 0.045 1500 500 500 500 300 (149) 200 (6) 4905 Clear 0.020 1000 500 500 500 300 (149) 200 (6) 4910 Clear 0.040 1000 500 500 500 300 (149) 200 (6) 4951 White 0.045 1250 500 500 500 300 (149) 200 (6) 4957F Gray 0.045 1000 500 250 300 (149) 200 (6) USE-060 White 0.025 1000 500 250 300 (149) 200 (6) 500 LSE-160 White 0.062 1000 500 250 300 (149) 200 (6) 200 (6) 200 (6)		4950	White	0.045	1500	500	500			300 (149)	200 (93)
90 00 00 00 00 00 00 00 00 00 00 00 00 0		4955	White	0.080	1500	1000	750	750	750	400 (204)	300 (149)
4905 Clear 0.020 1000 500 500 300 (149) 200 (9) 4910 Clear 0.040 1000 500 500 300 (149) 200 (9) 4951 White 0.045 1250 500 500 300 (149) 200 (9) 4957 Gray 0.045 1250 500 500 300 (149) 200 (9) 4957F Gray 0.045 1000 500 500 300 (149) 200 (9) LSE-060 White 0.025 1000 500 250 300 (149) 200 (9) LSE-160 White 0.025 1000 500 250 300 (149) 200 (9) E GPH-060 Gray 0.025 1000 500 250 300 (149) 200 (9) E GPH-060 Gray 0.025 1000 500 250 300 (149) 200 (9) E GPH-100 Gray 0.025 1000 500 450 (230)		4959(F)	White	0.120	1500	1000	750	750	750	400 (204)	300 (149)
6 4905 Clear 0.020 1000 500 500 300 (149) 200 (9) 69 4910 Clear 0.040 1000 500 500 300 (149) 200 (9) 69 4951 White 0.045 1250 500 500 300 (149) 200 (9) 69 4943F Gray 0.045 1000 500 500 300 (149) 200 (9) 69 4957F Gray 0.062 1000 500 500 300 (149) 200 (9) 69 LSE-060 White 0.025 1000 500 250 300 (149) 200 (9) 69 LSE-110 White 0.025 1000 500 250 300 (149) 200 (9) 69 GPH-060 Gray 0.025 1000 500 250 300 (149) 200 (9) 79 GRAy 0.025 1000 500 250 300 (149) 200 (9) 300 (149) 200 (9) <th< td=""><td></td><td></td><td></td><td></td><td></td><td></td><td></td><td></td><td></td><td></td><td></td></th<>											
6 4905 Clear 0.020 1000 500 500 300 (149) 200 (9) 69 4910 Clear 0.040 1000 500 500 300 (149) 200 (9) 69 4951 White 0.045 1250 500 500 300 (149) 200 (9) 69 4943F Gray 0.045 1000 500 500 300 (149) 200 (9) 69 4957F Gray 0.062 1000 500 500 300 (149) 200 (9) 69 LSE-060 White 0.025 1000 500 250 300 (149) 200 (9) 69 LSE-160 White 0.025 1000 500 250 300 (149) 200 (9) 69 GPH-060 Gray 0.025 1000 500 250 300 (149) 200 (9) 69 GPH-110 Gray 0.025 1000 500 250 300 (149) 200 (9) 70	5	4945	White	0.045	1500	500	500			300 (149)	200 (93)
4910 Clear 0.040 1000 500 500 300 (149) 200 (s) 4951 White 0.045 1250 500 500 300 (149) 200 (s) 4951 White 0.045 1250 500 500 300 (149) 200 (s) 4957F Gray 0.045 1000 500 500 300 (149) 200 (s) U LSE-060 White 0.025 1000 500 250 300 (149) 200 (s) U LSE-110 White 0.025 1000 500 250 300 (149) 200 (s) E ISE-160 White 0.025 1000 500 250 300 (149) 200 (s) E GPH-060 Gray 0.025 1000 500 250 300 (149) 200 (s) E GPH-100 Gray 0.025 1000 500 250 300 (149) 200 (s) E GPH-100 Gray 0.025 <th< td=""><td>494</td><td>4946</td><td>White</td><td>0.045</td><td>1500</td><td>500</td><td>500</td><td></td><td></td><td>300 (149)</td><td>200 (93)</td></th<>	494	4946	White	0.045	1500	500	500			300 (149)	200 (93)
4910 Clear 0.040 1000 500 500 300 (149) 200 (s) 4951 White 0.045 1250 500 500 300 (149) 200 (s) 4951 White 0.045 1250 500 500 300 (149) 200 (s) 4957F Gray 0.045 1000 500 500 300 (149) 200 (s) U LSE-060 White 0.025 1000 500 250 300 (149) 200 (s) U LSE-110 White 0.025 1000 500 250 300 (149) 200 (s) E-160 White 0.025 1000 500 250 300 (149) 200 (s) E-160 White 0.045 1000 500 250 300 (149) 200 (s) E-160 Gray 0.025 1000 500 250 300 (149) 200 (s) E-160 Gray 0.025 1000 500 450 (230) 300 (1											
4910 Clear 0.040 1000 500 500 300 (149) 200 (s) 4951 White 0.045 1250 500 500 300 (149) 200 (s) 4951 White 0.045 1250 500 500 300 (149) 200 (s) 4957F Gray 0.045 1000 500 500 300 (149) 200 (s) U LSE-060 White 0.025 1000 500 250 300 (149) 200 (s) U LSE-110 White 0.025 1000 500 250 300 (149) 200 (s) E-160 White 0.025 1000 500 250 300 (149) 200 (s) E-160 White 0.045 1000 500 250 300 (149) 200 (s) E-160 Gray 0.025 1000 500 250 300 (149) 200 (s) E-160 Gray 0.025 1000 500 450 (230) 300 (1	0	4905	Clear	0.020	1000	500	500			300 (149)	200 (93)
8 4943F 4957F Gray Gray 0.045 0.062 1000 1000 500 500 500 500 500 300 (149) 200 (s) 200 (s) 300 (149) Mail Use-060 LSE-110 White 0.025 0.062 1000 1000 500 500 250 250 300 (149) 200 (s) 200 (s) Mail 0.025 LSE-160 1000 White 0.045 0.062 1000 1000 500 250 250 300 (149) 300 (149) 200 (s) GPH-060 GPH-110 GPH-160 Gray Gray 0.025 0.045 1000 1000 500 500 500 250 450 (230) 300 (149) 300 (149) 200 (s) B GPH-060 GPH-160 Gray Gray 0.025 0.062 1000 1000 Image: Colored State 500 450 (230) 300 (149) 300 (149)	491	4910	Clear	0.040	1000	500	500			300 (149)	200 (93)
8 4943F 4957F Gray Gray 0.045 0.062 1000 1000 500 500 500 500 500 300 (149) 200 (s) 200 (s) 300 (149) Mail Use-060 LSE-110 White 0.025 0.062 1000 1000 500 500 250 250 300 (149) 200 (s) 200 (s) Mail 0.025 LSE-160 1000 White 0.045 0.062 1000 1000 500 250 250 300 (149) 300 (149) 200 (s) GPH-060 GPH-110 GPH-160 Gray Gray 0.025 0.045 1000 1000 500 500 500 250 450 (230) 300 (149) 300 (149) 200 (s) B GPH-060 GPH-160 Gray Gray 0.025 0.062 1000 1000 Image: Colored State 500 450 (230) 300 (149) 300 (149)											
4957F Gray 0.062 1000 500 500 300 (149) 200 (50) C LSE-060 White 0.025 1000 500 250 300 (149) 200 (50) LSE-110 White 0.045 1000 500 250 300 (149) 200 (50) LSE-160 White 0.045 1000 500 250 300 (149) 200 (50) GPH-060 Gray 0.025 1000 500 250 300 (149) 200 (50) GPH-060 Gray 0.025 1000 500 250 300 (149) 200 (50) GPH-110 Gray 0.025 1000 500 250 450 (230) 300 (119) GPH-160 Gray 0.045 1000 500 450 (230) 300 (119) GPH-160 Gray 0.062 1000 1000 500 450 (230) 300 (119)		4951	White	0.045	1250	500	500			300 (149)	200 (93)
4957F Gray 0.062 1000 500 500 300 (149) 200 (50) C LSE-060 White 0.025 1000 500 250 300 (149) 200 (50) LSE-110 White 0.045 1000 500 250 300 (149) 200 (50) LSE-160 White 0.045 1000 500 250 300 (149) 200 (50) G GPH-060 Gray 0.025 1000 500 250 300 (149) 200 (50) G GPH-060 Gray 0.025 1000 500 250 300 (149) 200 (50) G GPH-110 Gray 0.025 1000 500 450 (230) 300 (119) G GPH-160 Gray 0.045 1000 1000 500 450 (230) 300 (119) G GPH-160 Gray 0.062 1000 1000 500 450 (230) 300 (119) G GPH-160 Gray 0.06	951	4943F	Gray	0.045	1000	500	500			300 (149)	200 (93)
Bit SE-110 White 0.045 1000 500 250 300 (149) 200 (9) LSE-160 White 0.062 1000 500 250 500 450 (230) 300 (149) Bit SE-160 GPH-060 Gray 0.025 1000 500 250 500 450 (230) 300 (149) Bit SE-110 Gray 0.025 1000 1000 500 250 500 450 (230) 300 (149) Composition Gray 0.025 1000 1000 500 500 450 (230) 300 (149) Composition Gray 0.045 1000 1000 500 450 (230) 300 (149) Composition Gray 0.045 1000 1000 500 450 (230) 300 (149) Composition Gray 0.062 1000 Image: Composition Image	4	4957F	Gray	0.062	1000	500	500			300 (149)	200 (93)
Bit SE-110 White 0.045 1000 500 250 300 (149) 200 (9) LSE-160 White 0.062 1000 500 250 500 450 (230) 300 (149) Bit SE-160 GPH-060 Gray 0.025 1000 500 250 500 450 (230) 300 (149) Bit SE-110 GPH-110 Gray 0.045 1000 1000 500 500 450 (230) 300 (149) Composition Gray 0.045 1000 Incomposition Incomp											
LSE-160 White 0.062 1000 500 250 300 (149) 200 (50) B GPH-060 Gray 0.025 1000 1000 500 450 (230) 300 (149) B GPH-110 Gray 0.045 1000 1000 500 450 (230) 300 (149) B GPH-160 Gray 0.045 1000 1000 1000 500 450 (230) 300 (149)		LSE-060	White	0.025	1000	500	250			300 (149)	200 (93)
GPH-060 Gray 0.025 1000 500 450 (230) 300 (11) GPH-110 Gray 0.045 1000 500 450 (230) 300 (11) GPH-160 Gray 0.062 1000 500 450 (230) 300 (11)	LSE	LSE-110	White	0.045	1000	500	250			300 (149)	200 (93)
GPH-110 Gray 0.045 1000 500 450 (230) 300 (1) GPH-160 Gray 0.062 1000 500 450 (230) 300 (1)		LSE-160	White	0.062	1000	500	250			300 (149)	200 (93)
GPH-110 Gray 0.045 1000 500 450 (230) 300 (1) GPH-160 Gray 0.062 1000 500 450 (230) 300 (1)											
GPH-160 Gray 0.062 1000 500 450 (230) 300 (1		GPH-060	Gray	0.025	1000				500	450 (230)	300 (150)
GPH-160 Gray 0.062 1000 500 450 (230) 300 (1	Н	GPH-110	Gray	0.045	1000				500	450 (230)	300 (150)
	6	GPH-160	Gray	0.062	1000				500	450 (230)	300 (150)
4616 White 0.025 1000 250 250 250 250 (121) 200 (9		4616	White	0.025	1000	250	250			250 (121)	200 (93)
Xi 4622 White 0.045 1000 250 250 250 (121) 200 (90)	1622	4622	White	0.045	1000	250	250			250 (121)	200 (93)
4624 White 0.062 1000 250 250 250 (121) 200 (\$	4	4624	White	0.062	1000	250	250			250 (121)	200 (93)

Static Shear - ASTM D3654 - To stainless steel, tested at various temperatures and gram loadings. 0.5 in² (3.23 cm²). Will hold listed weight for 10,000 minutes (approximately 7 days). Conversion: 1500 g/0.5 in² equals 6.6 lb/in²; 500 g/0.5 in² = 2.2 lb/in².

Short Term Temperature Tolerance - No change in room temperature dynamic shear properties following 4 hours conditioning at indicated temperature with 100 g/static load. (Represents minutes, hours in a process type temperature exposure).

Long Term Temperature Tolerance - Maximum temperature where tape supports at least 250 g load per 0.5 in² in static shear for 10,000 minutes. (Represents continuous exposure for days or weeks). - 5 -

Additional Typical Performance Characteristics

Note: The following technical information and data should be considered representative or typical only and should not be used for specification purposes.

	3M™ VHB™ Tape 4950 4910		Units	Test Standard	
Dielectric Constant	2.28 1.99	3.21 2.68		at 1 kHz at 1 MHz	ASTM D150 ASTM D150
Dissipation Factor	0.0227 0.0370	0.0214 0.0595		at1kHz at1MHz	ASTM D150 ASTM D150
Dielectric Breakdown Strength	18 (460)	25 (630)		V/µm (V/mil)	ASTM D140
Thermal Conductivity (k value)	0.09(0.6)	0.16(1.1)		W/mK (BTU•in/hr•ft²•°F)	
Volume Resisitivity	1.5 x 10 ¹⁵	3.1 x 1015		Ω-cm	ASTM D257
Surface Resisitivity	>1016	>1016		Ω/sq	ASTM D257
Water Vapor Transmission Rate	14.0			g/m²•day	ASTM F1249 at 38°C/1000% RH
Thermal Properties of Modeling Thermal Coefficient of Expansion Shear Modulus (at 25°C, 1 Hz) Poisson's Ratio		180 (100) 6 x 10⁵ 0.49		10⁵m/m/°C(10⁵in/in/°F) Pa	

			_	
3M™ VHB™ Tapes/ Product Families	Substrates Temperature Ra Minimum Maxim			
4914, 4920, 4930, 4950	Aluminum, Galvanized Steel, Enameled Steel, Stainless Steel, Ceramic, Glass/Epoxy	-35°C	110°C	
	PBT	-35°C	90°C	
	ABS, Polycarbonate, Rigid PVC	-35°C	75°C	
4920, 4930, 4950,	Acrylic	-35°C	90°C	
4955, 4959, 4959F	Glass / Galvanized Steel*, Glass / Glass*, Galvanized Steel / Aluminum*, Aluminum / Aluminum*	-35°C	120°C	
4945	Phenolic, Aluminum, Galvanized Steel, Alkyd Enamel, Enameled Steel	-35°C	110°C	
	ABS, Polycarbonate, Polyamide, Stainless Steel, Acrylic/Polyurethane Paint, Polyester Paint	-35°C	90°C	
	Unplasticized PVC	-35°C	75°C	
4905, 4910	Polycarbonate, Aluminum, Acrylic/Polyurethane Paint	-35°C	90°C	
GPH, 4646, 4655	Stainless Steel, Aluminum, Galvanized Steel, Glass, Glass/Epoxy, Phenolic	-35°C	110°C	
	Nylon, Polycarbonate	-35°C	90°C	
	ABS, Rigid PVC	-35°C	75°C	

*Substrates can be used with or without primer(s)/Coating. 3M Silane Coating. 3M Adhesion Promoter 4298UV and 3M Tape Primer 94 are used with glass substrate. 3M Primer AP111, 3M Adhesion Promoter 4298UV and 3M Tape Primer 94 are used with aluminum and galvanized steel substrates.

Outgassing

3M™ VHB™ Tapes	% TML	%VCM	%WVR
4930	0.77	0.01	0.21
4932	2.41	0.66	0.23
4945	1.24	0.01	0.19

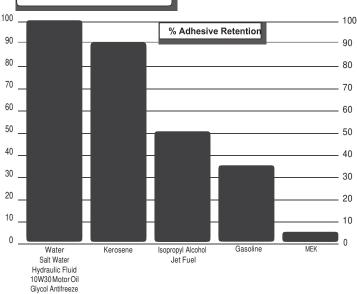
TML - Total Mass Loss

WVR - Water Vapor Regained

NASA Reference Publication, "Outgassing Data for Selecting Spacecraft Materials", (11/18/2004)

Available online at http://outgassing.nasa.gov

Solvent and Fuel Resistance



Test Method

- Tape between stainless steel and aluminum foil
- 72 hours dwell at room temperature
- Solvent immersion for 72 hours
- Test within 45 minutes after removing from solvent
- 90° peel angle
 - 12 in/min rate of peel
 - Peel adhesion compared to control
 - Note: Continuous submersion in chemical solutions is not recommended. The above information is presented to show that occasional chemical contact should not be detrimental to tape performance in most applications in ordinary use.

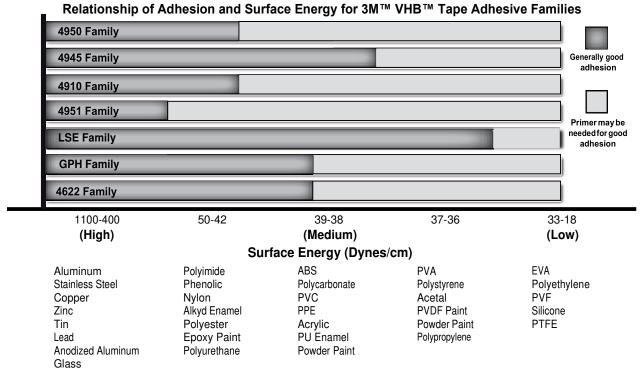
VCM - Volatile Condensible Materials

Design and Tape Selection Considerations

Choose the right tape for the substrate: Adhesives must flow onto the substrate surfaces in order to achieve intimate contact area and allow the molecular force of attraction to develop. The degree of flow of the adhesive on the substrate is largely determined by the surface energy of the substrate.



This illustration demonstrates the effect of surface energy on adhesive interfacial contact. High surface energy materials draw the adhesive closer for high bond strength.



NOTES: There are a wide variety of formulations, surfaces finishes and surface treatments available on substrate materials which can affect adhesion. This chart is intended to provide only a rough estimate of the adhesion levels which can be expected on some common materials relative to a reference surface such as aluminum.

Foam type can affect and/or limit maximum adhesive strength.

- ▶ Use the right tape thickness: The necessary thickness of tape depends on the rigidity of substrates and their flatness irregularity. While the 3M TM VHB TM Tapes will conform to a certain amount of irregularity, they will not flow to fill gaps between the materials. For bonding rigid materials with normal flatness, consider use of tapes with thickness of 45 mils (1.1 mm) or greater. As the substrate flexibility increases thinner tapes can be considered.
- ▶ Use the right amount of tape: Because 3M[™] VHB[™] Tapes are viscoelastic by nature their strength and stiffness is a function of the rate at which they are stressed. They behave stronger with relatively faster rate of stress load (dynamic stresses) and will tend to show creep behavior with stress load acting over a long period of time (static stresses). As a general rule, for **static loads**, approximately four square inches of tape should be used for each pound (57 cm² of tape per kg) of weight to be supported in order to prevent excessive creep. For **dynamic loads**, the dynamic performance characteristics provided on page 4 should be useful, factoring in the appropriate safety factors.
- ► Allow for thermal expansion/contraction: 3M[™] VHB[™] Tapes can perform well in applications where two bonded surfaces may expand and contract differentially. Assuming good adhesion to the substrates, the tapes can typically tolerate differential movement in the shear plane up to 3 times their thickness.
- Bond Flexibility: While an advantage for many applications where allowing differential movement is a benefit, the tape bonds are typically more flexible than alternative bonding methods. Suitable design modifications or periodic use of rigid fasteners or adhesives may be needed if additional stiffness is required.
- ► Severe Cold Temperature: Applications which require performance at severe cold temperatures must be thoroughly evaluated by the user if the intended use will subject the tape product to high impact stresses. A technical bulletin "3M™ VHB™ Tape Cold Temperature Performance" (70-0707-3991-0) is available for additional information.

Application Techniques

► Clean: Most substrates are best prepared by cleaning with a 50:50 mixture of isopropyl alcohol (IPA*) and water prior to applying 3M[™] VHB[™] Tapes.

Exceptions to the general procedure that may require additional surface preparation include:

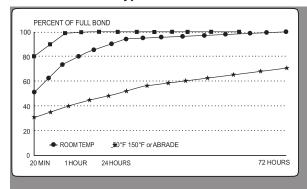
- Heavy Oils: A degreaser or solvent-based cleaner may be required to remove heavy oil or grease from a surface and should be followed by cleaning with IPA/water.
- Abrasion: Abrading a surface, followed by cleaning with IPA/water, can remove heavy dirt or oxidation and can increase surface area to improve adhesion. Abrasion is not suggested with 3M[™] VHB[™] Tapes 4932 and 4952.
- Adhesion Promoters: Priming a surface can significantly improve initial and ultimate adhesion to many materials such as plastics and paints.
- **Porous surfaces:** Most porous and fibered materials such as wood, particleboard, concrete, etc. need to be sealed to provide a unified surface.
- Unique Materials: Special surface preparation may be needed for glass and glass-like materials, copper and copper containing metals, and plastics or rubber that contain components that migrate (e.g. plasticizers).

Refer to 3M Technical Bulletin "Surface Preparation for 3M[™] VHB[™] Tape Applications" for additional details and suggestions. (70-0704-8701-5)

- *Note: These cleaner solutions contain greater than 250 g/l of volatile organic compounds (VOC). Please consult your local Air Quality Regulations to be sure the cleaner is compliant. When using solvents, be sure to follow the manufacturer's precautions and directions for use when handling such materials.
- ► Pressure: Bond strength is dependent upon the amount of adhesive-to-surface contact developed. Firm application pressure develops better adhesive contact and helps improve bond strength. Typically, good surface contact can be attained by applying enough pressure to insure that the tape experiences approximately 15 psi (100 kPa) pressure. Either roller or platen pressure can be used. Note that rigid surfaces may require 2 or 3 times that much pressure to make the tape experience 15 psi.
- ► Temperature: Ideal application temperature range is 70°F to 100°F (21°C to 38°C). Pressure sensitive adhesives use viscous flow to achieve substrate contact area. Minimum suggested application temperatures:
 - 50°F (10°C): 3M[™] VHB[™] Tapes 4950, 4910, 4611, 4622 families.
 - 60°F (15°C): 3M[™] VHB[™] Tape 4945 family.
 - 32°F (0°C): 3M[™] VHB[™] Tape LSE or 4951 family (Note: Surface must be frost free).
 - **Note:** Initial tape application to surfaces at temperatures below these suggested minimums is not recommended because the adhesive becomes too firm to adhere readily. However, once properly applied, low temperature holding is generally satisfactory.

To obtain good performance with all 3M[™] VHB[™] Tapes, it is important to ensure that the surfaces are dry and free of condensed moisture.

Time: After application, the bond strength will increase as the adhesive flows onto the surface (also referred to as "wetout"). At room temperature approximately 50% of ultimate bond strength will be achieved after 20 minutes, 90% after 24 hours and 100% after 72 hours. This flow is faster at higher temperatures and slower at lower temperatures. Ultimate bond strength can be achieved more quickly (and in some cases bond strength can be increased) by exposure of the bond to elevated temperatures (e.g. 150°F [66°C] for 1 hour). This can provide better adhesive wetout onto the substrates. Abrasion of the surfaces or the use of primers/ adhesion promoters can also have the effect of increasing bond strength and achieving ultimate bond strength more quickly.



Bond Typical Build vs. Time

3M [™] VHB [™] Tap	e - Specialty Tapes
Technical Information	The technical information, guidance, and other statements contained in this document or otherwise provided by 3M are based upon records, tests, or experience that 3M believes to be reliable, but the accuracy, completeness, and representative nature of such information is not guaranteed. Such information is intended for people with knowledge and technical skills sufficient to assess and apply their own informed judgment to the information. No license under any 3M or third party intellectual property rights is granted or implied with this information.
Product Selection and Use	Many factors beyond 3M's control and uniquely within user's knowledge and control can affect the use and performance of a 3M product in a particular application. As a result, customer is solely responsible for evaluating the product and determining whether it is appropriate and suitable for customer's application, including conducting a workplace hazard assessment and reviewing all applicable regulations and standards (e.g., OSHA, ANSI, etc.). Failure to properly evaluate, select, and use a 3M product and appropriate safety products, or to meet all applicable safety regulations, may result in injury, sickness, death, and/or harm to property.
Warranty, Limited Remedy, and Disclaimer	3M warrants for 24 months from the date of manufacture that 3M [™] VHB [™] Tape will be free of defects in material and manufacture. 3M MAKES NO OTHER WARRANTIES OR CONDITIONS, EXPRESS OR IMPLIED, INCLUDING, BUT NOT LIMITED TO, ANY IMPLIED WARRANTY OR CONDITION OF MERCHANTABILITY, FITNESS FOR A PARTICULAR PURPOSE, OR ARISING OUT OF A COURSE OF DEALING, CUSTOM, OR USAGE OF TRADE. This warranty does not cover damage resulting from the use or inability to use 3M [™] VHB [™] Tape due to misuse, workmanship in application, or application or storage not in accordance with 3M recommended procedures (except to the extent 3M approves and issues a specific application warranty, for which the customer must apply, receive 3M approval, and meet all applicable warranty and process requirements, the additional details, terms, and conditions of which are available from 3M). If a 3M product does not conform to this warranty, then the sole and exclusive remedy is, at 3M's option, replacement of the 3M product or refund of the purchase price.
Limitation of Liability	Except for the limited remedy stated above, and except to the extent prohibited by law, 3M will not be liable for any loss or damage arising from or related to the 3M product, whether direct, indirect, special, incidental, or consequential (including, but not limited to, lost profits or business opportunity), regardless of the legal or equitable theory asserted, including, but not limited to, warranty, contract, negligence, or strict liability.

This Industrial Adhesives and Tapes Division product was manufactured under a 3M quality system registered to ISO 9001 standards.



Industrial Adhesives and Tapes Division

3M Center, Building 225-3S-06 St. Paul, MN 55144-1000 800-362-3550 • 877-369-2923 (Fax) www.3M.com/vhb

3M and VHB are trademarks of 3M Company. Printed in U.S.A. ©3M 2019 (10/19)